

Department of Sport Management Wichita State University 1845 Fairmount Street Box 127 Wichita, KS 67260-0127

ANALYSIS OF RESIDENTS' ATTITUDES TOWARD THE DEVELOPMENT OF A NEW RECREATION CENTER

Wonyoung Kim*, Wanyong Choi**, Yong Chae Rhee***, & Mark Vermillion*
*Wichita State University, **Marshall University, & ***Washington State University

THANK YOU FOR CONSIDERING PASM!

The Partnership for the Advancement of Sport Management at Wichita State University serves the profession and society as a resource for the purpose of advancing the field of sport management and its impact on key constituents.

PASM seeks to increase the opportunities for interaction among community members, sport practitioners, students and faculty, and to provide a forum for people to connect with sport-related topics and to develop solutions for sport-related issues, problems, or barriers.

Wonyoung Kim, PhD

Executive Director of PASM Assistant Professor of Sport Management

CONTENT

INTRODUCTION	4
SOCIAL IMPACT: KEY TO SUCCESSFUL COMMUNITY DEVELOPMENT	5
STUDY PROCEDURES	5
STUDY FINDINGS	7
DEMOGRAPHICS	7
CURRENT PARTICIPATION PATTERNS & SATISFACTION	8
PREFERRED PROGRAMS/AMENITIES AT THE NEW RECREATION CENTER	15
ATTITUDES TOWARD THE NEW RECREATION CENTER	17
PREDICTIVE ANALYTICS: BEHAVIORAL INTENTIONS	24
DISCUSSION	28
REFERENCES	29
APPENDIX A: QUESTIONNAIRE	30
MILL VANE DECREATION COMMISSION	25

3

INTRODUCTION

OVERVIEW OF THE PROJECT

According to the National Recreation and Park Association, the availability and quality of parks and recreation are cited one of the top three reason that business cite in relocation decisions in a number of studies. In addition, visitors and residents want opportunities for participation in quality recreation programs, attractive parks, and effective and safe recreation facilities. In remaining accountable for expenditures and to meet residents' needs, public recreation agencies are responsible for accurately identifying the recreation interests within the community.

The Partnership for the Advancement of Sport Management (PASM) partnering with the Mulvane Recreation Commission (MRC) conducted a study on analysis of residents' attitudes toward the development of a new recreation center in Mulvane, KS. MRC is planning to build new Mulvane Recreation Center (MRCT) in the near future for providing quality service with appropriate facilities and amenities. In order to serve the communities, the current study was developed to identify current status, future demands and supports from residents of Mulvane, KS for the development of new MRCT.

PURPOSE OF STUDY

The purpose of this study was four-fold: (1) to explore residents' usage patterns and satisfaction on the current recreation center and programs; (2) to explore preferred services/amenities that residents want to have at the new recreation center; (3) to explore residents' attitude toward the social impacts of the development of the new recreation center; and (4) to examine the relationship among usage patterns, socio-demographic variables, the perceived social impacts, and behavioral intentions. The results of the current study will guide the development of new MRCT and assist MRC to identify strategic priorities, goals, and financial resources over the prospective years.

PROMOTION MATERIAL FOR GATHERING MORE OPINION



SOCIAL IMPACTS: KEY TO SUCCESSFUL COMMUNITY DEVELOPMENT

According to Chapin (2002), social/psychic impact refers to the enjoyment generated by sports and sports facilities to residents in a community. From regional recreation facilities to college and professional leagues, new facility construction has proliferated exponentially (Dehring, Depken, & Ward, 2007). The cities and municipalities could earn positive impacts from developing new sports/recreation facilities including economic impacts, increased awareness, civic pride, and quality of life, and used as the cornerstone for economic development. Therefore, careful consideration of social impacts is an essential part of the planning process of the facility development (Kim & Walker, 2012). In particular, community residents have realized that modern sports facilities can serve as social community catalyst (Epstein, 1997) since they are complementary advertisement tools for drawing visitors and also providing employment opportunities (Siegfried & Zumbalist, 2000).

After careful review of the literature, the current study uses four factors of social impacts in order to measure the perceived social impacts from the development of the new MRCT.



STUDY PROCEDURES

All of the Mulvane residents were selected to participate in the study. The population consisted of 6,316 of residents; however, the current study was only targeted to adults who were 18 or older at the time of data collection. According to the U.S. Census, there was approximately 30% of residents who were younger than 18 years old, thus, a total population of the study was 4,421 residents in Mulvane, KS. Overview of the questionnaire development, response rate, and methods of data analysis is presented in the following sections.

QUESTIONNAIRE DEVELOPMENT

The survey was designed to obtain statistically valid results from residents throughout the City of Mulvane, KS. The consultant worked comprehensively with MRC staff in the development of the survey questionnaire. After the comprehensive review of the sport management, recreation, and management literature, a four-page questionnaire was developed to collect information to meet the

objective of the study (Appendix A).

Modified Perceived Social Impacts Scale (Crompton, 2004; Kim et al., 2015; Kim & Walker, 2012)

Community Development & Image Enhancement (5 items)

Economic Benefits (5 items)

Community Pride & Attachment (5 items)

Community Excitement (3 items)

7 Point Likert Scale (Cronbach $\alpha = .912 \sim .946$)

Current Participation Patterns & Satisfaction (7 items)

Current usage of the MRC, Satisfaction on programs, facility, and staff, condition of the current MRC

Preferred Services/Amenities at the New Rec Center (3 items) & Opinion on Public Funding (3 items)

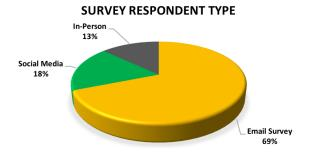
Source of program information, Preferred amenities/programs, Opinion on public fund/total amount/monthly amount

Socio-Demographic Variables

Gender, Age, Ethnicity, Household income, Marital status, Length of Residency, Children in Household

DATA COLLECTION

The data were collected from three primary sources: email surveys, social media surveys, and in-person survey. A total of 2,070 questionnaires were sent to Mulvane residents during the month of July in 2017 via the email survey while MRC collected the questionnaire using MRC's Facebook account for 2 weeks. Data collection was completed on Tuesday, August 1, 2017. A raffle for four (\$25 gift card per each) was awarded to four respondents in order to facilitate more participation to the in-person survey and increase the response rate for the online survey. A total of 764 usable responses were returned from three different sources: email surveys (n=525 with the response rate of 25.36%), the link of social media (n=137), and in-person survey (n=108). Overall sample size indicates a precision of at least +/-5% confidence level that findings are representative of the attitudes of the residents of Mulvane, KS. In particular, the response rate of the email survey is remarkably higher than similar studies. Once the questionnaires were received, a principal consultant and research assistants checked the validity of the data for further statistical analyses.



DATA ANALYSIS

Once data collection ended, data were preceded in a stepwise analysis. First, Cronbach's alpha values and validity tests were conducted to confirm the internal consistency and applicability of the questionnaire. Second, frequency and descriptive statistics, Multivariate Analysis of Variance (MANOVA), and Chi-square tests were conducted through using Tableau Desktop Ver. 10.3. and IBM SPSS Ver. 23.0. Lastly, IBM Watson Analytics was utilized to examine the predictive analytics (e.g., logistics regression) to examine the predictive power of various factors on behavioral intentions of Mulvane residents.

STUDY FINDINGS

DEMOGRAPHIC DATA

Section 4 of the questionnaire asked the socio-demographics of the respondents. The following illustrate the results.

Gender Gender Male 31.00% Female 69.00% Grand Total 100.00%



Age

Age	
18-24	4.79%
25-34	16.37%
35-44	33.73%
45-54	17.37%
55-64	13.57%
65+	14.17%
Grand Total	100.00%



Ethnicity

Race	
White	92.20%
African American	2.20%
American Indian	1.20%
Asian/Pacific Islander	0.40%
Hispanic	2.40%
Other	1.60%
Grand Total	100.00%

Status of Marriage

Marriage	
Single	15.17%
Married	74.25%
Separated/Divorced	5.99%
Widowed	4.59%
Grand Total	100.00%

Household Income

Household Income	
Less than \$20,000	5.31%
\$20,001 to \$40,000	11.25%
\$40,001 to \$60,000	17.83%
\$60,001 to \$80,000	22.29%
\$80,001 to \$100,000	19.11%
\$100,001 to \$150,000	14.65%
More than \$150,000	9.55%
Grand Total	100.00%

Length of Residency

Length of Residency	
Less than 1 Year	3.02%
1 Year to less than 3 Years	6.64%
3 Years to less than 5 Years	10.26%
5 Years to less than 10 Years	15.49%
10+ Years	64.59%
Grand Total	100.00%

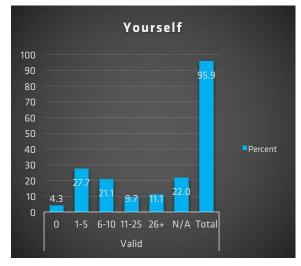
Children in Household

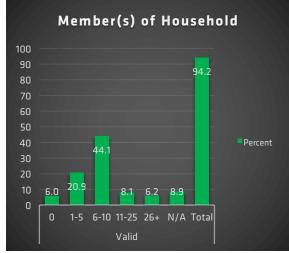
Marriage	Child Under 2 yrs old	Child_ Preschool Age	Child K 2G	Child 3 5G	Child_Mid School	Child_High School	Child over 18
Single	30.0	24.0	25.0	28.0	29.0	36.0	34.0
Married	248.0	235.0	247.0	259.0	280.0	279.0	260.0
Separated/Divorced	20.0	13.0	12.0	16.0	23.0	19.0	18.0
Widowed	5.0	7.0	8.0	11.0	5.0	7.0	17.0

SECTION 1: CURRENT PARTICIPATION PATTERNS & SATISFACTIONS

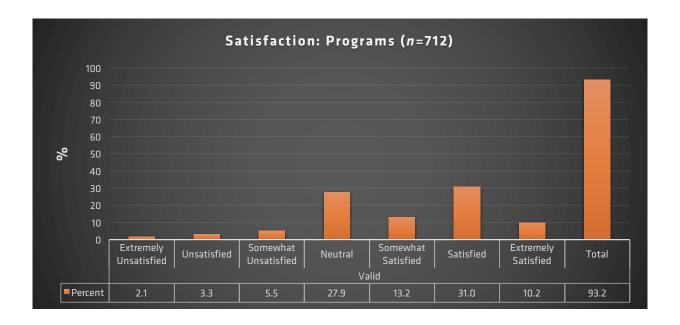
The first section of the questionnaire asked the current participation patterns, perceived service quality and satisfaction associated with the current recreation center.

Question 1 asked the previous usage patterns by respondents and member(s) of households. During the previous year, 69.7% of the residents used MRCT. In addition, 79.3% of the households had used MRCT during the past year.





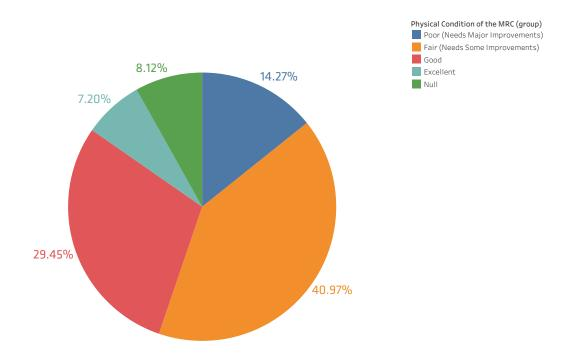
Question 2 asked respondents to identify the overall satisfaction with MRC for programs, staff, and facility. A total of 24 respondents failed to answer the question. Of those that answered it, 90% said they were satisfied and 10% said they were not, suggesting that respondents were overwhelmingly satisfied. In the review of previous research in the field, the national level of satisfaction is +/-65%. The following graphs highlight the survey data.



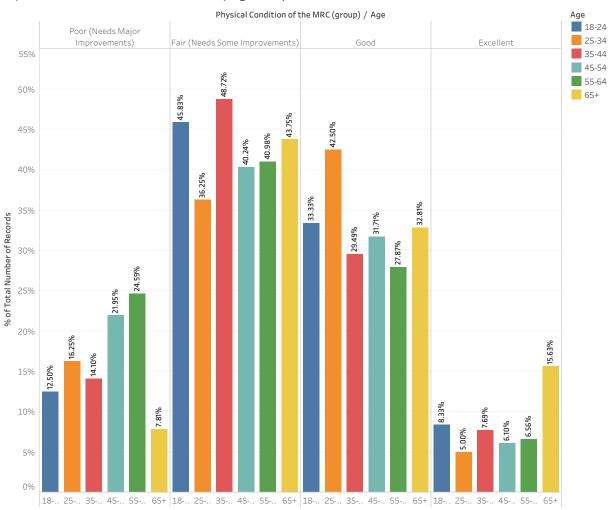




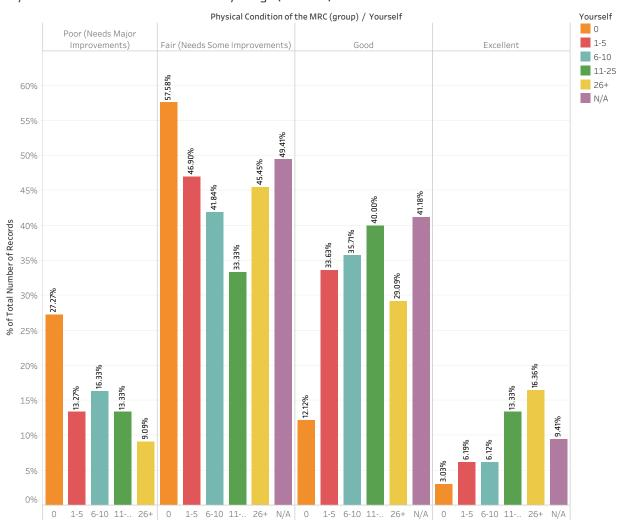
Question 3 asked respondents to rate the current MRCT's physical condition. identify the overall satisfaction with MRC for programs, staff, and facility. The following pie chart and graphs highlight the survey data.



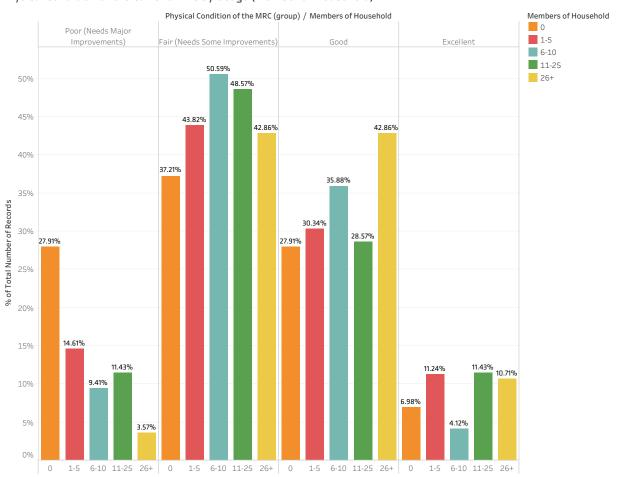
Physical Condition of the Current MRC by Age Group



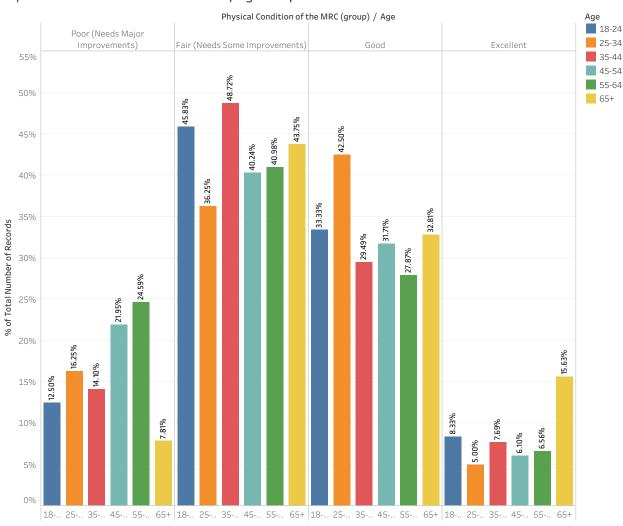
Physical Condition of the Current MRC by Usage (Yourself)

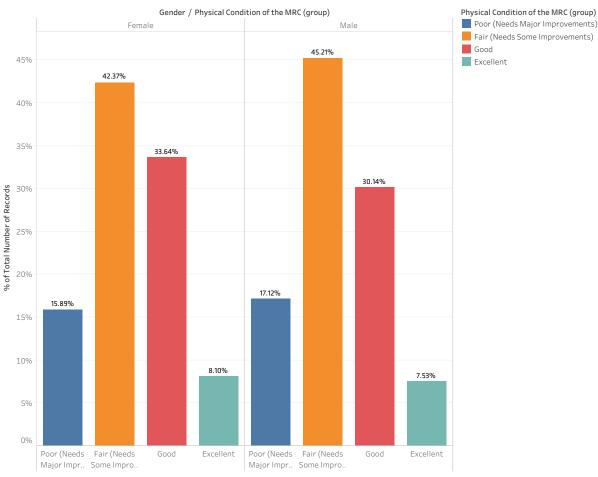


Physical Condition of the Current MRC by Usage (Member of Household)



Physical Condition of the Current MRC by Age Group

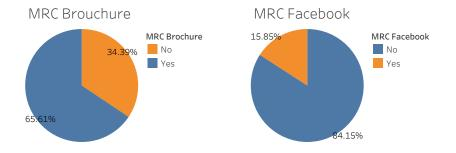


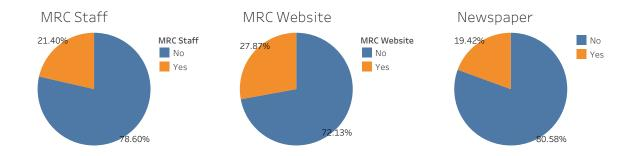


Physical Condition of the Current MRC by Gender

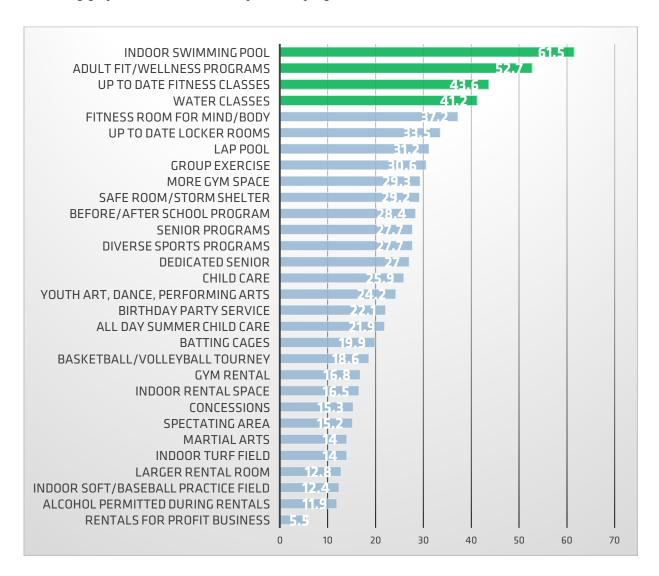
SECTION 2: PREFERRED PROGRAMS/AMENITIES AT THE NEW MRCT

The second section of the questionnaire asked the sources of information regarding MRC and MRC's programs and amenities. Also, this section asked the preferred programs/amenities that residents thought most important to them and/or household. Respondents were able to choose all that apply.





Following graph shows the residents' preferred programs/amenities from the new MRCT.



In sum, the highest demanding amenity was the Indoor Swimming Pool (61.5%) followed by the Fitness Room for Mind/Body (37.2%) and the Up-To-Date Locker Rooms (33.5%). In terms of the programs, respondents indicated the Adult Fitness and Wellness Programs highest (52.7%) followed by the Up-To-Date Fitness Classes (43.6%) and the Water Classes (41.2%).

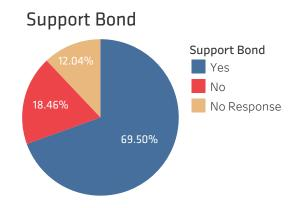
In addition, 52 respondents provided their preferred programs/amenities that were not listed of the list on the second questions in section 2. The following table is the findings of the questions 2.

List	Frequency
Sauna	11
Indoor Walking Track	10
Adult Programs (not for Senior)	8
Racquetball Court	7
Yoga	6
Operation Hours Issue	6
Tennis, Spinning, Massage, Zumba	4

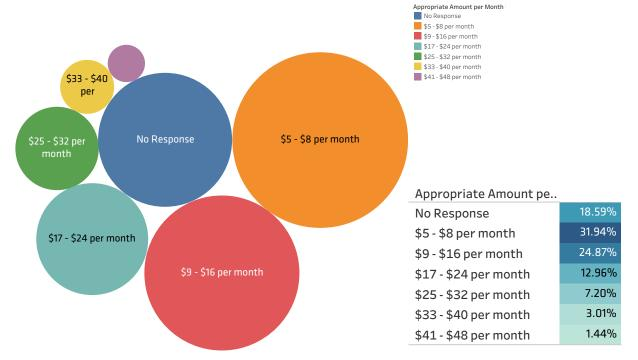
SECTION 3: ATTITUDES TOWARD THE NEW MRCT

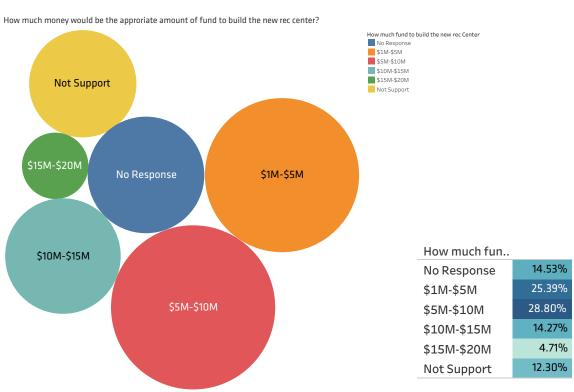
The third section of the questionnaire asked residents' perceived social impact derived from the development of the new MRCT. In addition, this section asked three particular questions on residents' opinions on the support of public funds (e.g., bond) to build the new MRCT and the amounts that they would like to pay per months and as a total amount of the fund.

Following pie charts and packed bubble graphics highlight the opinions on the support the bond, an appropriate amount of the fund, and a monthly amount that they would like to pay for.

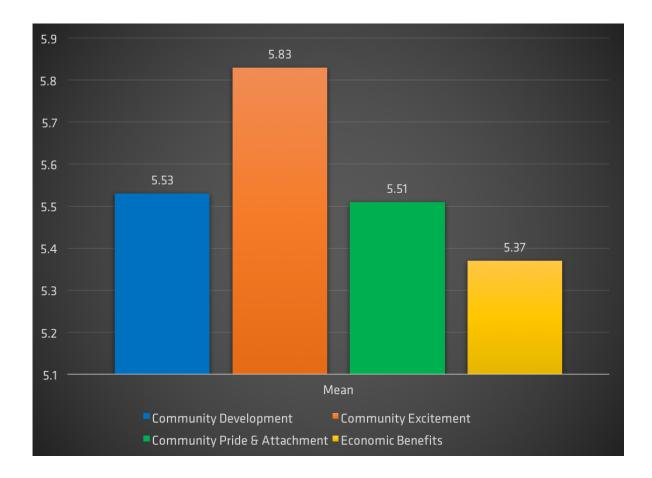


Monthly amount to be willing to spend for building the new rec center





The question 4 consists of a total of 18 questions reflect residents' perceived social impacts from the development of the new MRCT. Following graph shows the summary of the social impacts by the residents. All 18 questions were rated using 7-point Likert scale that represents 1 as "Strongly Disagree", 2 as "Disagree", 3 as "Somewhat Disagree", 4 as "Neutral", 5 as "Somewhat Agree". 6 as "Agree", and 7 as "Strongly Agree."

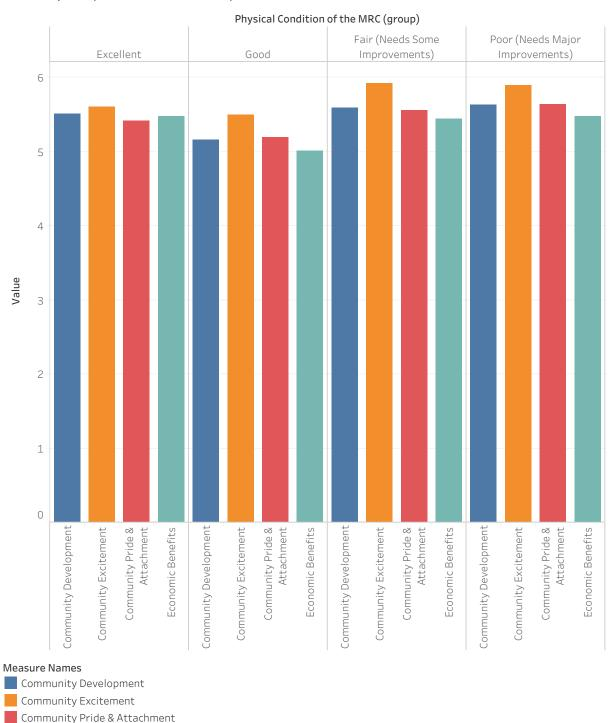


Overall, all four factors of the social impacts were rated fairly high in a positive manner as compared to similar studies that conducted in the past. In particular, Community Excitement was rated the highest (M=5.83) followed by Community Development (M=5.53), Community Pride and Attachment (M=5.51), and Economic Benefits (M=5.37).

Following graphs highlight the social impacts by the related variables (e.g., usage patterns, length of residency, opinions on the support the bond, etc.) in order to examine the differences by the variables on social impacts derived from the development of the new MRCT.

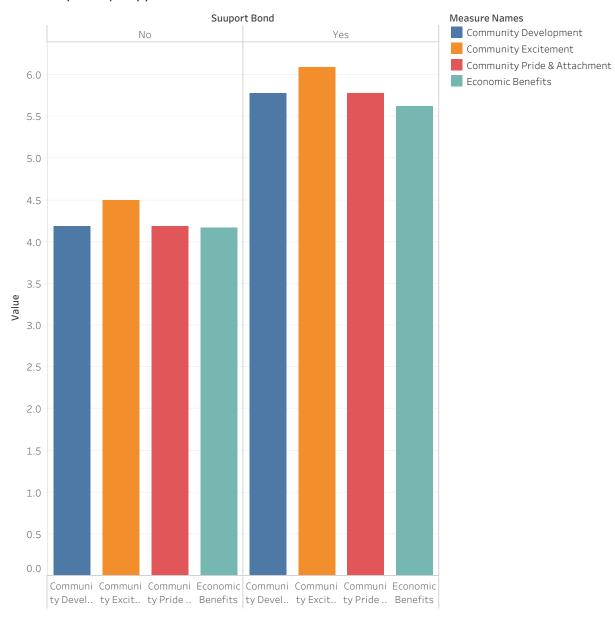
Social Impact by Atitude toward the Physical Conditions of the Current MRCT

Economic Benefits

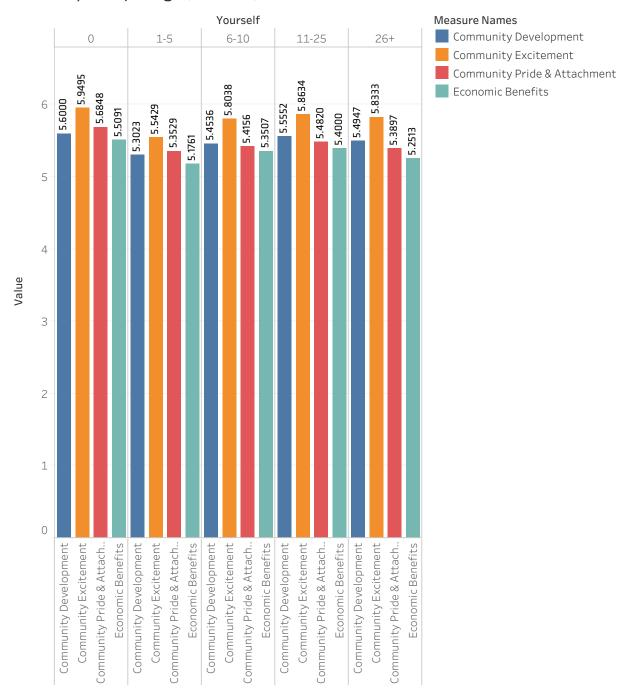


In particular, respondents who indicated "Yes" to support the bond to build the new MRCT rated all four factors of the social impacts higher than who would not support the bond. This finding indicates that residents who support the bond possess the positive attitude toward the social impacts from the development of the new MRCT.

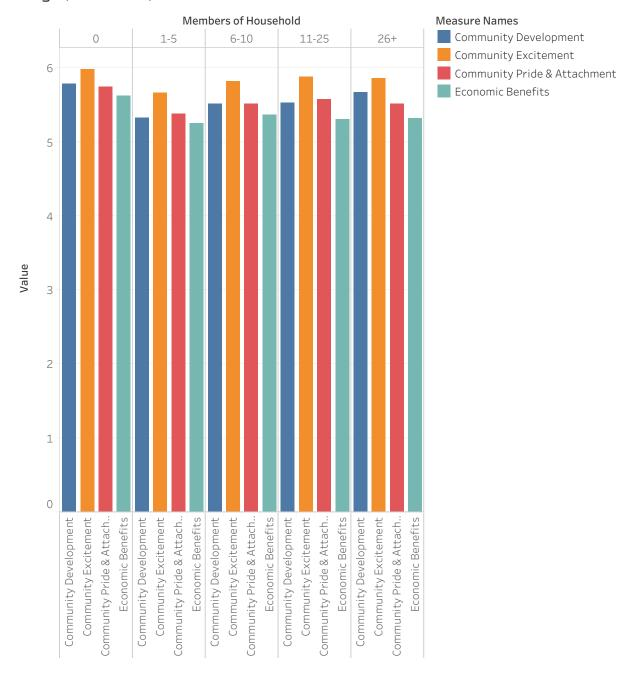
Social Impact by Support Bond



Social Impact by Usage (Yourself)

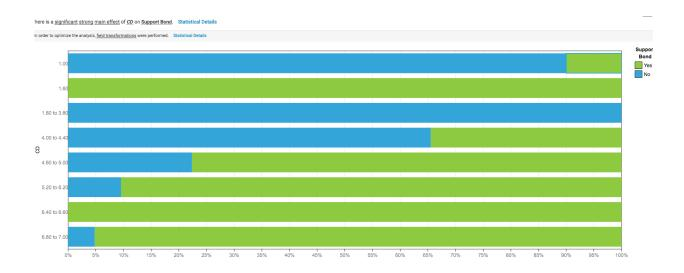


Perceived Social Impact of the New Rec Center by Usage (Household)



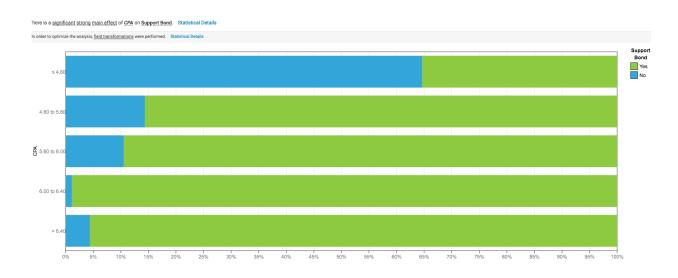
PREDICTIVE ANALYTICS ON BEHAVIORAL INTENTION

The third section of the questionnaire asked residents' perceived social impact derived from the development of the new MRCT. In addition, this section asked three particular questions on residents' opinions on the support of public funds (e.g., bond) to build the new MRCT and the amounts that they would like to pay per months and as a total amount of the fund.



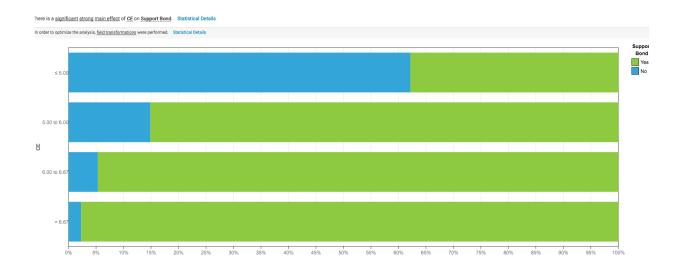
Community Development positively influences on the intention to support the bond.

Predictive strength: 88%



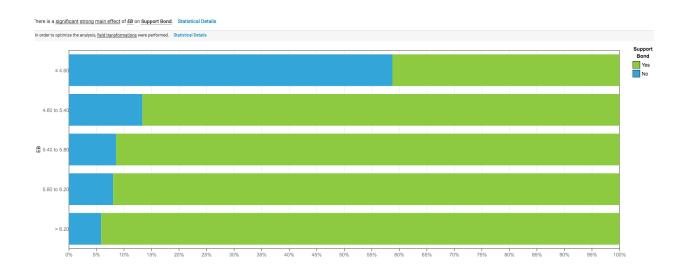
Community Pride & Attachment positively influence on the intention to support the bond.

➤ Predictive strength: 85%



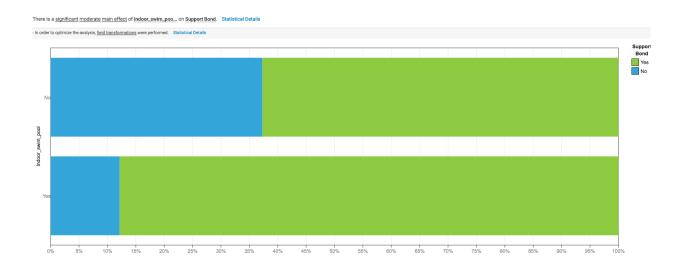
Community Excitement positively influences on the intention to support the bond.

➤ Predictive strength: 84%



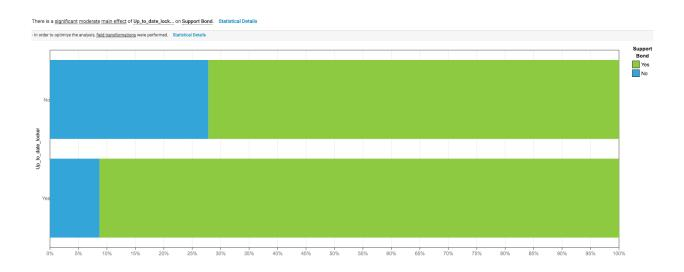
Economic Benefits positively influences on the intention to support the bond.

➤ Predictive strength: 83%



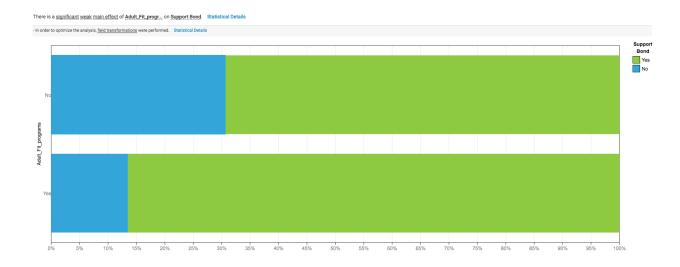
Indoor Swimming Pool positively influences on the intention to support the bond.

➤ Predictive strength: 79%



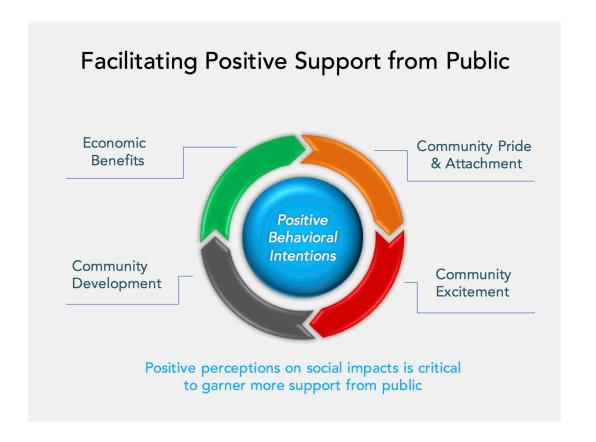
Up-To-Date Locker Room positively influences on the intention to support the bond.

➤ Predictive strength: 79%



Adult Fitness Programs positively influences on the intention to support the bond.

> Predictive strength: 79%



Social impacts positively influence on the support of the bond to build the new MRCT. It is critical to garnering more positive supports from the public to successfully develop the new MRCT based on utilizing the bond. Thus, MRC staff and administrators need to develop and implement effective public relation strategies to increase the awareness of both tangible (e.g., economic impacts) and intangible impacts (e.g., social impacts) that will benefit to Mulvane communities in order to earn more public support from residents of Mulvane, KS.

DISCUSSION

SUMMARY OF FINDINGS

- 1. Multi-dimensional influences on the intention to support the development of the new rec center by utilizing public bond.
 - a. Residents indicated that they are highly satisfied with the current programs and staff while there is a need to improve the condition of the facilities.
 - b. Residents indicated all four factors of social impacts fairly high.
 - i. High level of expected social impacts from the development of the new MRCT.
- 2. Effective PR campaigns should be executed to garner higher level of supports to reduce potential social disputes.
- 3. Facility planners and government, MRC and the City of Mulvane, need to understand that generating positive social impacts will be critical to generate positive behavioral intentions from residents.
 - a. Not all residents support for facility development using public funds
- 4. Should develop effective plans (i.e., public campaign, PR strategies) to foster residents' perceived social impacts and potential benefits of the new rec center to the public.

FUTURE RESEARCH & LIMITATIONS

- 1. Conducting a longitudinal study to track the patterns of social exchange process (e.g., quality of life, social impacts, etc.)
- 2. Conducting focus group interviews to identify the needs and demands of prospective amenities and programs by residents of Mulvane, KS.
- 3 Limitations:
 - a. Lack of on-site data collection: Conduct focus-group interviews and/or more in-person data collection to acquire diverse participants to the study.
 - b. Limited generalizability
 - i. Only one-time data collection and study was conducted.
 - ii. Future research should be conducted as a longitudinal study to track actual changes on perceived social impacts after the development of the new MRCT.

REFERENCES

- Chapin, T. (2002). Identifying the real costs and benefits of sports facilities. *Lincoln Institute of Land Policy Working Paper Series*. Available Online at http://www.lincolninst.edu/pubs/dl/671 chapin-web.pdf
- Crompton, J. (2004). Beyond economic impact: an alternative rationale for the public subsidy of major league sports facilities. *Journal of Sport Management*, 18(1), 40-58.
- Dehring, C. A., Depken, C. A., & Ward, M. R. (2007), The impact of stadium announcements on residential property values: Evidence from a natural experiment in Dallas-Fort Worth. *Contemporary Economic Policy*, 25, 627–638.
- Kim, W., Jun, H., Walker, M., & Drane, D. (2015). Evaluating the perceived social impacts of hosting large-scale sport tourism events: Scale development and validation. *Tourism Management*, 48, 21-32.
- Kim, W., & Walker, M. (2012). Measuring the social impacts associated with Super Bowl XLIII: preliminary development of a psychic income scale. *Sport Management Review, 15*, 91-108.
- Shone, A., & Parry, B. (2010). *Successful Event Management: A Practical Handbook* (3rd Ed.). Andover, MA: Cengage Learning EMEA.
- Siegfried, J. J., & Zimbalist, A. (2000). The economics of sports facilities and their communities. *Journal of Economic Perspectives*, 14(3), 95-114.

APPENDIX A: SURVEY QUESTIONNAIRE

Section 1: Current Participation Patterns & Satisfaction

1. During the last 12 months, approximately HOW MANY TIMES have you and member(s) in your household visited the Mulvane Recreation Center? Please check the box that best applies to you and members of your household. If you and your household have not used the Mulvane Recreation Center, please skip this section.

Category	0	1-5	6-10	11-25	26+	N/A
Yourself						
Member(s) of Your Household						

2. How SATISFIED are you with the Mulvane Recreation Center in following areas: facilities, programs, and staff. For each of the following please indicate your general level of satisfaction. Please check one box for EACH category.

Category	Extremely Unsatisfied	Unsatisfied	Somewhat Unsatisfied	Neutral	Somewhat Satisfied	Satisfied	Extremely Satisfied
Programs							
Facilities							
Staff							

verall, how would you rate the physi	ical condition of the Mulvane Recreation Center?
Excellent	Good
Fair (needs some improve	rements) Poor (needs major improvements)
Please feel free to share any additional	al feedback on the quality of services below:
Please feel free to share any additional	al feedback on the quality of services below:

MRC Brochure MRC Website MRC Facebook
MRC Staff Newspapers Friends/Neighbors

Commission (MRC)? Please check all that apply.

____ Other (please specify): ___

Dedicated Senior Center	household? Please check all PROGRAMS/AMENITIE	
Water Classes	Dedicated Senior Center	Up-To-Date Locker Rooms
Up-To-Date Fitness Classes Indoor Turf Field Batting Cages More Gym Space Indoor Soft/Baseball Practice Field Basketball/Volleyball Tourney Spectating Areas Gym Rental Larger Rental Room Indoor Rental Spaces Before/After School Program All Day Summer Child Care All Day Summer Child Care Safe Room/Storm Shelter Concession Stand Senior Programs Youth Art, Dance, Performing Arts Group Exercise Rentals for Profit Businesses Alcohol Permitted During Rentals Are there programs/amenities NOT LISTED above that you would like the new recreation center to offer for you and/or your household? If so, please list here: Section 3: Attitudes toward the New Recreation Center Development Would you support a bond to build the new recreation center? Yes No How much money would be the appropriate amount of fund to build the new recreation center? \$1 million to \$5 million \$5 million to \$10 million	Indoor Swimming Pool	Lap Pool
Indoor Turf Field Batting Cages More Gym Space Indoor Soft/Baseball Practice Field Basketball/Volleyball Tourney Spectating Areas Gym Rental Larger Rental Room Indoor Rental Spaces Birthday Party Services Before/After School Program Child Care All Day Summer Child Care Safe Room/Storm Shelter Concession Stand Senior Programs Youth Art, Dance, Performing Arts Adult Fitness/Wellness Programs Group Exercise Martial Arts Rentals for Profit Businesses Alcohol Permitted During Rentals Are there programs/amenities NOT LISTED above that you would like the new recreation center to offer for you and/or your household? If so, please list here: Section 3: Attitudes toward the New Recreation Center Development Would you support a bond to build the new recreation center? Yes No How much money would be the appropriate amount of fund to build the new recreation center? \$1 million to \$5 million \$5 million Sill million	Water Classes	Fitness Room for Mind/Body
More Gym Space	Up-To-Date Fitness Classes	Diverse Sports Programs
Basketball/Volleyball Tourney Spectating Areas Gym Rental Larger Rental Room Indoor Rental Spaces Birthday Party Services Before/After School Program Child Care All Day Summer Child Care Safe Room/Storm Shelter Concession Stand Senior Programs Youth Art, Dance, Performing Arts Adult Fitness/Wellness Programs Group Exercise Martial Arts Rentals for Profit Businesses Alcohol Permitted During Rentals Are there programs/amenities NOT LISTED above that you would like the new recreation center to offer for you and/or your household? If so, please list here: Section 3: Attitudes toward the New Recreation Center Development Would you support a bond to build the new recreation center? Yes No How much money would be the appropriate amount of fund to build the new recreation center? \$1 million to \$5 million S5 million S5 million to \$10 million	Indoor Turf Field	Batting Cages
Gym Rental Larger Rental Room Indoor Rental Spaces Birthday Party Services Before/After School Program Child Care All Day Summer Child Care Safe Room/Storm Shelter Concession Stand Senior Programs Youth Art, Dance, Performing Arts Adult Fitness/Wellness Programs Group Exercise Martial Arts Rentals for Profit Businesses Alcohol Permitted During Rentals Are there programs/amenities NOT LISTED above that you would like the new recreation center to offer for you and/or your household? If so, please list here: Section 3: Attitudes toward the New Recreation Center Development Would you support a bond to build the new recreation center? Yes No How much money would be the appropriate amount of fund to build the new recreation center? \$1 million to \$5 million \$5 million to \$10 million	More Gym Space	Indoor Soft/Baseball Practice Field
Indoor Rental Spaces	Basketball/Volleyball Tourney	Spectating Areas
Before/After School ProgramChild CareSafe Room/Storm ShelterConcession StandSenior Programs Youth Art, Dance, Performing Arts Adult Fitness/Wellness Programs Group Exercise Martial Arts Rentals for Profit Businesses Alcohol Permitted During Rentals Are there programs/amenities NOT LISTED above that you would like the new recreation center to offer for you and/or your household? If so, please list here: Section 3: Attitudes toward the New Recreation Center Development	Gym Rental	Larger Rental Room
All Day Summer Child Care Safe Room/Storm Shelter Concession Stand Senior Programs Youth Art, Dance, Performing Arts Adult Fitness/Wellness Programs Group Exercise Martial Arts Rentals for Profit Businesses Alcohol Permitted During Rentals Are there programs/amenities NOT LISTED above that you would like the new recreation center to offer for you and/or your household? If so, please list here: Section 3: Attitudes toward the New Recreation Center Development Would you support a bond to build the new recreation center? Yes No How much money would be the appropriate amount of fund to build the new recreation center? \$1 million to \$5 million \$5 million Si million	Indoor Rental Spaces	Birthday Party Services
Concession Stand Senior Programs Youth Art, Dance, Performing Arts Adult Fitness/Wellness Programs Group Exercise Martial Arts Rentals for Profit Businesses Alcohol Permitted During Rentals Are there programs/amenities NOT LISTED above that you would like the new recreation center to offer for you and/or your household? If so, please list here: Section 3: Attitudes toward the New Recreation Center Development Would you support a bond to build the new recreation center? Yes No How much money would be the appropriate amount of fund to build the new recreation center? \$1 million to \$5 million \$5 million to \$10 million	Before/After School Program	Child Care
Youth Art, Dance, Performing Arts Adult Fitness/Wellness Programs Group Exercise Martial Arts Alcohol Permitted During Rentals	All Day Summer Child Care	Safe Room/Storm Shelter
Group Exercise Martial Arts Alcohol Permitted During Rentals Are there programs/amenities NOT LISTED above that you would like the new recreation center to offer for you and/or your household? If so, please list here: Section 3: Attitudes toward the New Recreation Center Development	Concession Stand	Senior Programs
Rentals for Profit Businesses Alcohol Permitted During Rentals Are there programs/amenities NOT LISTED above that you would like the new recreation center to offer for you and/or your household? If so, please list here: Section 3: Attitudes toward the New Recreation Center Development Would you support a bond to build the new recreation center? Yes No How much money would be the appropriate amount of fund to build the new recreation center? \$1 million to \$5 million \$5 million to \$10 million	Youth Art. Dance. Performing Arts	Adult Fitness/Wellness Programs
Are there programs/amenities NOT LISTED above that you would like the new recreation center to offer for you and/or your household? If so, please list here: Section 3: Attitudes toward the New Recreation Center Development Would you support a bond to build the new recreation center? Yes No How much money would be the appropriate amount of fund to build the new recreation center? \$1 million to \$5 million \$5 million to \$10 million		Addit Fitness/ Wenness Flograms
Are there programs/amenities NOT LISTED above that you would like the new recreation center to offer for you and/or your household? If so, please list here: Section 3: Attitudes toward the New Recreation Center Development Would you support a bond to build the new recreation center?		
How much money would be the appropriate amount of fund to build the new recreation center? \$1 million to \$5 million \$5 million to \$10 million	Group Exercise Rentals for Profit Businesses Are there programs/amenities NOT LISTED above that	Martial Arts Alcohol Permitted During Rentals
How much money would be the appropriate amount of fund to build the new recreation center? \$1 million to \$5 million \$5 million to \$10 million	Group Exercise Rentals for Profit Businesses Are there programs/amenities NOT LISTED above tha and/or your household? If so, please list here:	Martial Arts Alcohol Permitted During Rentals t you would like the new recreation center to offer for you
\$1 million to \$5 million \$5 million to \$10 million	Group Exercise Rentals for Profit Businesses Are there programs/amenities NOT LISTED above that and/or your household? If so, please list here: Section 3: Attitudes toward the	Martial Arts Alcohol Permitted During Rentals t you would like the new recreation center to offer for you New Recreation Center Development
	Group Exercise Rentals for Profit Businesses Are there programs/amenities NOT LISTED above that and/or your household? If so, please list here: Section 3: Attitudes toward the	Martial Arts Alcohol Permitted During Rentals t you would like the new recreation center to offer for you New Recreation Center Development
\$10 million to \$15 million \$15 million \$15 million to \$20 million	Group Exercise Rentals for Profit Businesses Are there programs/amenities NOT LISTED above that and/or your household? If so, please list here: Section 3: Attitudes toward the New Mould you support a bond to build the new recreation of the How much money would be the appropriate amount of	Martial Arts Alcohol Permitted During Rentals t you would like the new recreation center to offer for you New Recreation Center Development center? Yes No fund to build the new recreation center?
	Group Exercise Rentals for Profit Businesses Are there programs/amenities NOT LISTED above that and/or your household? If so, please list here: Section 3: Attitudes toward the Market Would you support a bond to build the new recreation of the How much money would be the appropriate amount of \$1 million to \$5 million	Martial Arts Alcohol Permitted During Rentals t you would like the new recreation center to offer for you New Recreation Center Development Center? Yes No fund to build the new recreation center? S5 million to \$10 million

3.	Public fund (e.g., taxes) would be used to pay for building a new recreation center. Divided monthly, what amoun					
	would you be willing to spend per m	onth for	building the new recreation of	enter.		
	\$5 to \$8 per month \$25 to \$32 per month		\$9 to \$16 per month \$33 to \$40 per month		\$17 to \$24 per month \$41 to \$48 per month	

4. Please rate the following statements that assess your perceived social impacts from the development of the new recreation center in Mulvane, KS.

General Statements	Strongly Disagree	Disagree	Somewhat Disagree	Neutral	Somewhat Agree	Agree	Strongly Agree
Improving the quality of community public services							
Increasing trade for local business							
Increasing awareness of Mulvane to surrounding communities							
Enhancing social unity of the community							
Improving economic conditions							
Increasing my social interactions within my community							
Generating excitement to the community							
Increasing diverse sports and recreation opportunities							
Increasing my community confidence							
Accelerating community growth							
Enhancing the community pride							
Providing new activities to the community							
Increasing my sense of well-being							
Gaining a positive recognition of Mulvane							
Enhancing the sense of being a part of community							
Increasing employment opportunities							
Enhancing community beauty							
Increasing sports and recreation infrastructure							

Section 4: Demographics	

The following information is helpful in providing us with the ability to describe different groups of households for better management and planning. Your answers will be used for statistical purposes and classification only. The data will not be identified with you personally.

1.	Gender: Male Female
2.	What is your age?
	18 to 24 years old 25 to 34 years old 35 to 44 years old
	45 to 54 years old 55 to 64 years old 65 or older
3.	How would you describe your race/ethnicity?
	White/Caucasian African American Hispanic
	American Indian Asian/Pacific Islander Other:
4.	Which of the following best describes your household?
	Single Married Separated/Divorced Widowed
5.	If you have children living in your home, please indicate the NUMBER of children you have on each category.
	Under 2 Years Old Preschool Age K to 2 nd Grade
	3 rd to 5 th Grade Middle School High School
	Over 18 Years Old
6.	How long have you lived within the area serviced by the Mulvane Recreation Center?
	Less than 1 year 1 year to less than 3 years
	3 years to less than 5 years 5 years to less than 10 years 10 years or more
7.	What is your approximate TOTAL HOUSEHOLD INCOME before taxes in 2016?
	Less than \$20,000 \$20,001 to \$40,000 \$40,001 to \$60,000
	\$60,001 to \$80,000 \$80,000 \$100,000 \$100,000 to \$150,000
	More than \$150,000

Thanks for your time and cooperation!
Please return this questionnaire to the research assistant.

MRC SERVES -

COMMUNITY

MRC is here to serve the citizens of USD#263 Mulvane, USD#357 Belle Plaine and USD#463 Udall KS by providing quality, affordable recreation programs that invite participation, build relationships and enhance lives.