

QUICK START GUIDE

http://pivot.cos.com

CREATING YOUR ACCOUNT

If you don't have a Pivot account, go to http://pivot.cos.com and click on the **Sign up** link in the upper right of the screen. Fill out your Name, Email, Password, and Affiliated Institution. (The email you register with must be the email at your affiliated institution. Pivot will not allow you to create an account if you enter a non-institutional email address.) Click the "Create my account" button and Pivot will send you an email to the address you supplied; in the email will be a verification URL. Click on the URL and you can begin using Pivot right away!

LOGGING IN

There are two ways to access Pivot:

- 1) Use an on-campus computer and go directly to http://pivot.cos.com.
- 2) Log into Pivot at http://pivot.cos.com with your username and password. (If you have an old COS.com username and password, it will work with Pivot.) If you don't already have one, you can create one from the same page. If you've forgotten your log in information, click the "Login help" link for assistance.

You can log in to Pivot from off-campus to access your account and search for Funding or Scholars. You can also log in to Pivot from on-campus if you wish to view your Pivot homepage, manage your Funding Alerts, and/or view your tracked or active opportunities.

NEED MORE HELP?

Online Tutorials and Help Docs

Tutorials, Help documents, and FAQs are available online to learn more about Pivot. Click on the Support tab after you log in to your Pivot account.

Webinars

Complimentary training webinars are available for Pivot. A complete listing of webinar sessions can be found on www.refworks-cos.com/training. New dates and times are added monthly.

Online Support

Click on Contact the Help Desk on the bottom of the Support page to fill out a form that will go to our help desk staff. Or, email them directly at support@refworks-cos.com.

Phone

Contact the help desk at +1.775.327.4105.





SEARCHING PIVOT FUNDING

There are several ways to search the Funding area of Pivot: Quick Search, Advanced Search and Sponsor search.

QUICK SEARCH

Use the Quick Search feature to search all fields of the funding opportunities in the database. To produce maximum results, all search terms entered are connected by the Boolean connector OR. In addition, searches retrieve embedded terms – a search for "art" retrieves funding opps with "heart," "part," etc. The results of a Quick Search are always ranked by relevancy.

- 1. Enter your search terms into the text box.
- 2. Click the "Go" button.

Hand	Picks from the Editorial tean I picked new and updated awards	from around the wo		05/14/2012 - 05/25/2012	2
<u>81</u>	the most comprehensive source of funding in	AMS Give	s Publication	Corsortia Proposals Invited	
	Conventional Power Research Consortium	and Schol	ns to Individuals arly Organizations, or Departments	for Exploratory Research in Security	
	The Engineering and Physical Sciences Research Coun	Endowment	g provided by the National	As part of their contribution to the RCUK Global Un	
		\``	0 0		
			Cases for funding	and address to a	
н	ealth Science Funding News	4 Opps	Search for funding By Text By Spon		
н	ealth Science Funding News umanities and Social Science Fur ews			sor	
H N	umanities and Social Science Fur		By Text By Spon Search by text	sor	

ADVANCED SEARCH

- Start by selecting the Match All or Match Any radio button at the top of the screen. This selection will add "And" or "Or" to the search rows beneath the option.
- Click on the drop-down menu to select which field to search (All Fields, Abstract, Title, Sponsor, or Sponsor ID).
- Enter your search terms into the boxes. If additional rows are needed, click Add another row.
- 4. Additional fields are available click on any field name to expand the field options or click **More search attributes** to fill out more criteria.

	£			
unding advanced sear	in .			
Search using these				
Match all of the below fields	Match any of the below fields	L	Clea	r all Searc
All Fields 🔻	or	or		
nd 🛛 All Fields 🍼	or	n		
nd 🛛 All Fields 🍼	or	or		Cle
O Add another row				Cle
Amount				
Deadline				
Limited submission / internal of	oordination			
O More search attributes				
Exclude these				

5. Click Search.

Helpful Hint: You can determine which opportunities to exclude by entering terms in the **Exclude These** section.

Also note that your campus administrator may have pre-set Activity Location and/or Citizenship filters that are automatically included in your Funding Search. If those filters are set, you will see them at the top of the search screen. You can remove them by deselecting the check boxes to the left.

SPONSOR SEARCH

The Pivot Sponsor Search is a predefined search that allows you to search for a specific sponsor and view funding opportunities or search for a sponsor name.

- On the main Funding page, click the By Sponsor link located above the Quick Search box.
- Enter a sponsor name in the text box or click on a link below the search box to view All sponsors, U.S. Federal sponsors, or Non-U.S. Federal sponsors. If you choose All sponsors, please be patient as the list will take some time to display.

Search for	funding opportunities	<u>5</u>
By Text	By Sponsor	
Search by sp	onsor	00
All sponsors	U.S. Federal sponsors	Non-U.S. Federal sponsor

Note: Many Sponsor names are listed under the name of their larger controlling entity.

Example: The National Institutes of Health (NIH) is listed as one of the departments in the United States Department of Health and Human Services, under "U." The Sponsors included in this list may change over time as opps are added and removed from the database.

SEARCH RESULTS

There are two different ways to refine your search from the results page: Refine Your Query or Faceted Searching.

REFINE YOUR QUERY

 From the search results page, click on **Refine Your Query** at the top of the page. This option will take you to the **Advanced Search** page, which will display your previous criteria search strategy.

Funding search results	Self Opps Refine your query Show your query New Search Save your query	Tools Put opp on Put export deta	▼ ils
Refine results Submission type			25 of 561 results
Limited Submission: 12	Sort by Relevance Opp title Sponsor	Deadline 💌	Amount 💌
Other internal coordination: 6 Top sponsor types Other Nonprofit: 133	 1. Travel and Accommodation to the Genetics Society Meetings Genetics Society Grants for Junior Scientists 	unspecified 🔲	see note 🤌
ederal, U.S.: 122 Professional Society or Asso: 110 Private Foundation: 92	 Richard King Trainee Award for Best Publication American College of Medical Genetics (ACMG) 	unspecified 🧧	\$1,000 🤌
National Government, Non-U.S.: 45	 Genetics Society Travel Grants for Junior Scientists Genetics Society Grants for Junior Scientists 	unspecified 📃	see note 🤌
Top funding types Research: 339 Training or Scholarship or F: 126 Postdoctoral Award: 66	4. McKusick Leadership Award American Society of Human Genetics (ASHG)	Apr 30, 2013 📕	\$2,500 🤌
Prize or Award: 57	📑 5. William Allan Award	Apr 20, 2012	\$10,000

REFINE YOUR QUERY

- 2. Add or remove criteria to narrow down or broaden your original search.
- 3. Click Search.

Sea	and a sector with a sec-				
	arch using these		T.		
•	Match all of the below fields	Clear	all Sea		
	All Fields 🗧 genetics	or	01	-	
and	All Fields 💙	or	or		
and	All Fields 💙	or	or		
	C Add another row				CI
	Amount				
	Deadline				
	Limited submission / internal	coordination			
	F Ennied submission / internal				

FACETED SEARCHING

Faceted Searching lets you drill down to include more specific criteria without having to go back to your original search.

- On the search results page, go to the left side of the page, where you will find the Faceted Search area. This area will break down your search results into specific categories based upon Submission Type, Top Sponsor Types, Top Funding Types, Top Requirements, and Top Keywords.
- 2. Click on the specific faceted search criteria to narrow down your results. Your results list will refresh after you select a facet.

Refine results					4.	-25 of 564 results
Submission type Limited Submission: 10	D			Sort by Relevance A Opp title V Sponsor V	Deadline 🔻	Amount 👻
Other internal coordination: 6	Q. (۵	1.	Travel and Accommodation to the Genetics Society Meetings Genetics Society	unspecified 📕	see note 🔺
Top sponsor types Other Nonprofit: 132				Grants for Junior Scientists	_	~
Federal, U.S.: 126 Professional Society or Asso: 109 Private Foundation: 93		8	2.	Richard King Trainee Award for Best Publication American College of Medical Genetics (ACMG)	unspecified 🧮	\$1,000 🥔
National Government, Non-U.S.: 43		Đ	3,	Genetics Society Travel Grants for Junior Scientists Genetics Society Grants for Junior Scientists	unspecified	see note 🤌
Top funding types Research: 344 Training or Scholarship or F: 123 Postdoctoral Award: 65		6	4.	McKusick Leadership Award American Society of Human Genetics (ASHG)	Apr 30, 2013 📘	\$2,500 🤞
Prize or Award: 57 Collaboration or Cooperative: 42	0	۵	5.	Curt Stern Award American Society of Human Genetics (ASHG)	Apr 30, 2013 🧧	\$2,500 🥔
Top requirements PhD or MD or Other Professional: 401 Academic Institution: 138		8	6.	William Allan Award American Society of Human Genetics (ASHG)	Apr 30, 2013 🧧	\$10,000 🥔
Reademic institution: 138 New Faculty or New Investigator: 131 Nonprofit: 125 Government: 97		۵	7.	Genetics Prize Gruber Foundation, Peter and Patricia	Dec 15, 2012 🧧	\$500,000 🄌
Top keywords		6	8.	Genetics Residency Programs University of Alabama at Birmingham (UAB) Department of Genetics	unspecified	see record
Cancer or Carcinogenesis: 174 Cancer Genetics: 162 Cancer Biology: 155 Cancer Prevention: 144		6	9.	Alan Robertson Fund for Animal Genetics British Society of Animal Science (BSAS)	Oct 31, 2012 🧧	see note 🌛
Oncology: 144		6	10.	DeLill Nasser Award for Professional Development in Genetics	Ort 17, 2012	-roo record

SAVING, TRACKING AND SHARING

SAVING A SEARCH

- 1. From the search results page, click on **Save your Query** at the top of the page. (If you are not logged in, the system will prompt you to enter your Pivot username and password.)
- 2. Enter a name for your saved search in the text box.
- 3. Indicate whether or not you would like to receive a weekly email with new or updated opps from this query, using the checkbox.
- 4. Click Save.

SAVING A FUNDING OPPORTUNITY TO A TRACKED OR ACTIVE LIST

Saving Funding Opportunities in your Pivot account allows you to maintain two separate lists of opportunities you are interested in. Your active list will be a shorter list of the most important opps, and your tracked list will be a longer list that you still wish to keep track of. When you save an opportunity, you will have the option to choose which list you want the opp on. You are allowed to save an unlimited number of opps, so Pivot will also allow you to group similar opps together.

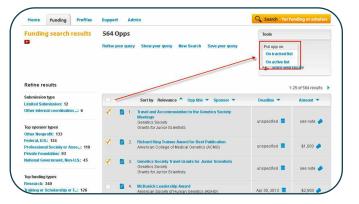
There are two ways to save funding opps. The first is using the tool box at the top of the results page; the second is from within the individual opportunity.

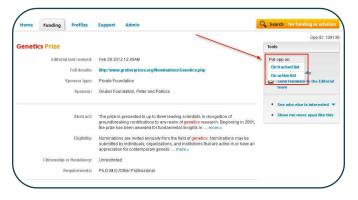
FROM THE FUNDING RESULTS PAGE

- 1. From the search results page, select which opps to tag.
- 2. In the Tool Box, Click **Put Opp on** and choose to put the opps on your **tracked list** or your **active list**.
- 3. Using the check box, choose if you would like to receive an email when there are updates to these opps.
- 4. Enter a new tag or select from your existing tag list.
- 5. Click Submit.

FROM AN INDIVIDUAL OPPORTUNITY

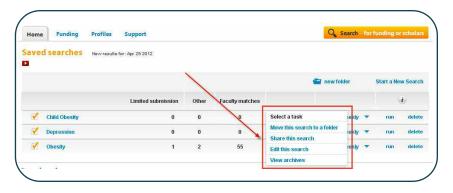
- 1. Click the opportunity name from the search results page to view the complete details.
- 2. Using the tool box on the right side of the opportunity, click **Put Opp on** and choose to put the opps on your **tracked list** or your **active list**.
- 3. Using the check box, choose if you would like to receive an email when there are updates to these opps.
- 4. Enter a new tag or select from your existing tag list.
- 5. Click Submit.





SHARING A SEARCH

- Log in to your Pivot account and click Searches and then View Your Full List of Saved Searches.
- 2. Click Select a Task and then Share This Search.
- 3. Enter the name or the email address of the person that you wish to share this search with.
- 4. Include an optional message.



5. Click Share.

Note: A unique URL will be generated so you or your colleagues can click to access the full results list of this search strategy. This URL can then be posted to a website, electronic newsletter, listserv, etc. Your colleagues must belong to a Pivot-subscribing institution to view the results, otherwise, he/she will get an error message when trying to view the search results. Users will need to login with a Pivot username and password if trying to view the results from off-campus.

SHARING A FUNDING OPPORTUNITY

You can share funding opportunities three ways within Pivot—from the opportunity itself, from a funding results list, or from your **Active** or **Tracked** list.

FROM THE OPPORTUNITY

- 1. Run a Funding search.
- 2. Select the opportunity you wish to share.
- 3. In the tool box, click Share with Faculty.
- 4. Enter the name or email address of the person you wish to share the opportunity with, include an optional message, and click **Share**.

FROM A FUNDING RESULTS PAGE

- 1. Run a Funding search.
- 2. Select the opportunity(ies) you wish to share.
- 3. In the tool box, click **Share with Faculty**.
- 4. Enter the name or email address of the person you wish to share the opps with, include an optional message, and click **Share**.

FROM YOUR ACTIVE OR TRACKED LISTS

- 1. Select the opportunity you wish to share.
- 2. Click Select a task and then click Share this Opp.
- 3. Enter the name or email address of the person you wish to share the opp with, include an optional message and click **Share**.

Note: You can also share all of your active or tracked opps or a group of tagged opps. On the left side of the screen, click **Share a View of Opps**. If you have not narrowed your view by clicking on a tag, you can share all of your active or tracked opps. If you have narrowed your view by clicking on a tag, you can share those specific opps.

